



GENERATING SETS



WATER COOLED







Service		Standby	Prime	
Power	kVA	500	455	
Power	kW	400	364	
Rated Speed	r.p.m		1500	
Standart Voltage	V		400 / 230	
Rated At Power Factor	Cos Phi		0,8	

GUCBIR Company with quality certification ISO 9001

GUCBIR gensets are compliant with EC mark which includes the following directives:

- 2006/42/CE Machinery safety.
- 2014/30/UE Electromagnetic compatibility.
- 2014/35/UE electrical equipment designed for use within certain voltage limits
- 2000/14/EC Sound Power level. Noise emissions outdoor equipment. (amended by 2005/88/EC)
- 97/68/EC Emissions of gaseous and particulate pollutants. (amended by 2002/88/EC & 2004/26/EC)
- EN 12100, EN 13857, EN 60204

Ambient conditions of reference according to ISO 8528-1:2005 normative: 1000 mbar, 25°C, 30% relative humidity. G2 class load acceptance in accordance with ISO 8528-5:2013





















GUCBIR JENERATOR SAN. ve TIC. LTD. ŞTİ.



SPECIFICATIONS



Engine

Altarnator



Specifications

Engine		Prime
Rated Output	kW	434
Manufacturer		Perkins
Model		2506A-E15TAG1
Engine Type		4 Stroke - Diesel
Injection Type		Direct Injector
Aspiration Type		Turbo Charge ACC
Number of cylinder		6 L
Bore and Stroke	mm	137x171
Displacement	L	15,2
Cooling System		Water Cooling
Hecting Power	Watt	2000W
Fuel Consumption 50% PRP	l/h	50
Fuel Consumption 75% PRP	l/h	72
Fuel Consumption 100 % PRP	l/h	95
Fuel Consumption Standby	l/h	104
Lube oil consumption with full load	(g/kWh)	199
Total oil capacity including tubes, filters	L	62
Total coolant capacity	L	58
Governor	Туре	Electronic
Battery Capacity	А	2X105

Atternator		Specifications
Manufacturer		Maranello
Model		M500
Output Voltage	٧	230/400
Frequency	HZ	50
Automatic Voltage Regulation	±%	0,5
Alternator Stand By Power	kVA	500
Alternator Continuous Power	kVA	450
Power Factor	Cosq	0,8
Number of Wires		12
Winding		2/3
Protection Class		IP23 / H
Excition System		Self-excited
AVR Model		SX440
Performance - PF 0,8 / %75 Load	%	95

Prime Power (PRP):

According to ISO 8528-1:2005, Prime power is the maximum power which a generating set is capable of delivering continuously whilst supplying a variable electrical load when operated for an unlimited number of hours per year under the agreed operating conditions with the maintenance intervals and procedures being carried out as prescribed by the manufacturer. The permissible average power output (Ppp) over 24 h of operation shall not exceed 70 % of the PRP.

Emergency Standby Power (ESP):

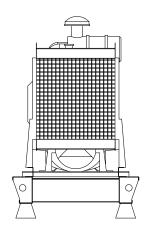
According to ISO 8528-1:2005, Emergency standby power is the maximum power available during a variable electrical power sequence, under the stated operating conditions, for which a generating set is capable of delivering in the event of a utility power outage or under test conditions for up to 200 h of operation per year with the maintenance intervals and procedures being carried out as prescribed by the manufacturers. The permissible average power output over 24 h of operation shall not exceed 70 % of the ESP

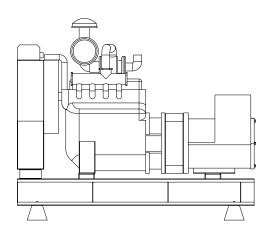
Note:

All data based on operation to ISO 3046/1, BS 5514 and DIN 6271 standard reference conditions



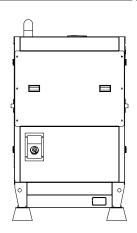
DIMENSIONS

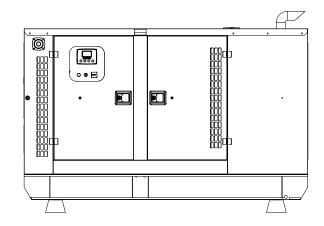




OPEN SET

LxWxH	mm	3000x1250x1800
Weight	kg	3886
Fuel Tank	lt	800





CANOPIED

LxWxH	mm	5000x2100x296,50
Weight	kg	4786
Fuel Tank	lt	800

Sound Proof Canopy

- Special design for minimizing acoustic level.
- Galvanized steel construction further protected by polyester powder coat paint.
- Black finish stainless steel locks and hinges.
- Control panel viewing window in a lockable access door.
- Emergency stop push button (red) mounted on enclosure exterior.
- Lifting, drag and jacking points on base frame.
- Radiator fill via removable, flush mounted rain cap fitted with compression seal.
- Acoustic insulation with moisture-repellent and non-flammable material



CONTROL UNIT





Control Unit

GUCB'R

D300 - DATAKOM

4-band GPRS modem (optional)	Internet Central Monitoring
USB Device	SMS message sending
RS-232 (2400-57600baud)	E-mail sending
J1939-CANBUS	Free PC software: Rainbow Plus
Geo-locating through GSM	Modbus RTU
GPS support (RS-232)	

ATS PANEL

GUCBIR automatic transfer switches are reliable, rugged, versatile, and compact assemblies for transferring essential loads and electrical distribution systems from one power source to another. GUCBIR's contac - tor-based transfer switch is rated 40-3600A and can be supplied in separate enclosures for standalone applica - tions or can be supplied as an integral component Contactors inside the ATS panels are well known and internationally recognized brands such as ABB, SCHNEIDER, HYUNDAI and ANDELI.











OPTIONAL EQUIPMENTS

Some Optional Equipments that GUCBIR provides with Generator Sets;

- Medium voltage alternator,
- Remote radiator applications,
- Automatic fuel filling system,
- Fuel tank, oil pan, dashboard, alternator, coil heaters,
- Alternator with double AVR and PMG,
- Synchronization systems, The generator output breaker,
- Grid-generator transfer switches,
- Accordance with the specific volume of demand-insulated cabins,
- Seismic solutions,
- Trailer,
- Remote monitoring.
- SMPS 12/24V 10A

Control Panel

- Datakom D500
- Datakom D700
- ComAp AMF9
- ComAp AMF25



